

# 12 July 2021 - 18 July 2021

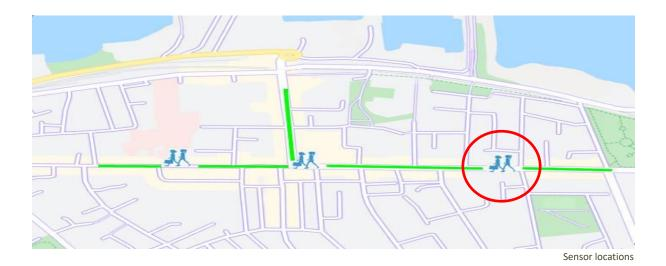
**Footfall Report** 

**Georges Street Upper** 

**Dun Laoghaire** 

#### **Headlines**

- The total number of pedestrian movements to Georges Street Upper area this week is **40,044**, up **17%** on previous week
- The busiest day in week commencing 12/07/2021 was Friday with 6,530 visitors

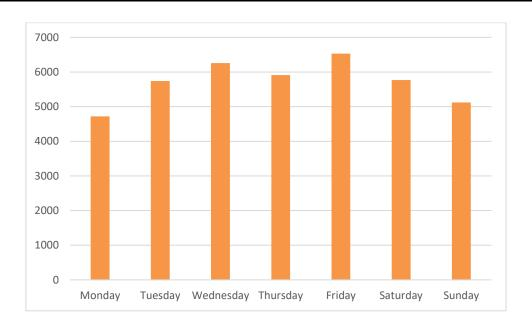


#### Weather

Location	07/12/2021	07/13/2021	07/14/2021	07/15/2021	07/16/2021	07/17/2021	07/18/2021
<b>Dun Laoghaire, Ireland</b> Dun Laoghaire, Ireland	<b>20°</b> C 14°C	<b>△</b> 19°C 12°C	<b>21</b> ℃	<b>24°</b> C 14°C	<b>25°</b> C 15°C	<b>27°</b> C 14°C	- <b>`</b>
	© 0.91mm		◊ 0%	◊ 0%	◊ 0%	◊ 0%	♦ 0%
	⇒ 14kph	<b>⇒</b> 19kph	⇒ 23kph	읔 23kph	<b>⇒</b> 11kph	⇒ 14kph	<b>⇒</b> 18kph



# Pedestrian Volumes Per Day – Georges Street Upper

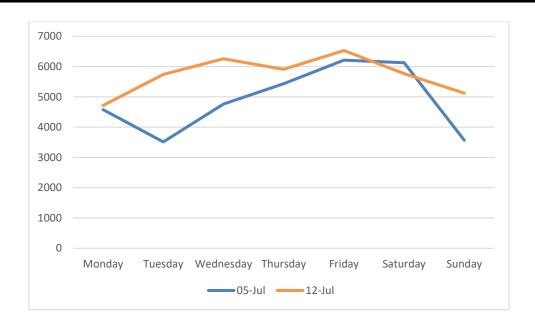


#### Footfall Volumes Per Day – Georges Street Upper

Day	Pedestrians		
Monday	4717		
Tuesday	5742		
Wednesday	6256		
Thursday	5909		
Friday	6530		
Saturday	5769		
Sunday	5121		
<b>Grand Total</b>	40044		



# Footfall Volumes Per Week Comparison – Georges Street Upper



# Footfall Volumes Per Week Comparison – Georges Street Upper

Day	05-Jul	12-Jul	+/-
Monday	4577	4717	3%
Tuesday	3513	5742	63%
Wednesday	4761	6256	31%
Thursday	5435	5909	9%
Friday	6213	6530	5%
Saturday	6125	5769	-6%
Sunday	3567	5121	44%
<b>Grand Total</b>	34191	40044	17%