

# 8 November 2021 - 14 November 2021

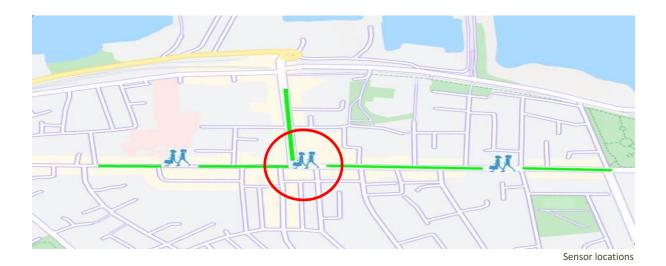
**Footfall Report** 

**Marine Road Junction** 

**Dun Laoghaire** 

### **Headlines**

- The total number of pedestrian movements to Marine Road Junction area this week is **79,493**, down **2%** on previous week
- The busiest day in week commencing 8/11/2021 was Saturday with 13,871 visitors

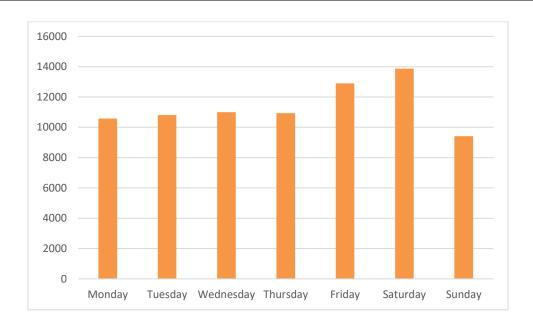


#### Weather

Location	11/08/2021	11/09/2021	11/10/2021	11/11/2021	11/12/2021	11/13/2021	11/14/2021
<b>Dun Laoghaire, Ireland</b> Dun Laoghaire, Ireland	<b>16°</b> C 6.9°C	<b>14°</b> C 9.3°C	<b>△</b> 11°C 7.5°C	<b>14°</b> C 5.1°C	<b>13°</b> C 10°C	<b>△</b> 12°C	<b>14℃</b> 7.8℃
	△ 1.9mm	© 0.18mm	♦ 0%		△ 1.8mm	۵ 0%	۵ 0%
	⇒ 30kph	⇒ 28kph	⇒ 15kph	<b>⇒</b> 36kph	<i>⇒</i> 37kph	⇒ 23kph	⇒ 11kph



### Pedestrian Volumes Per Day – Marine Road Junction

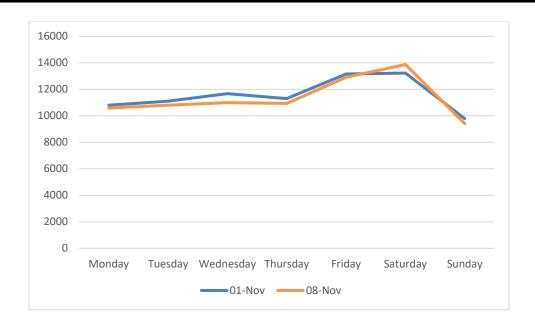


# Footfall Volumes Per Day – Marine Road Junction

Day	Pedestrians		
Monday	10579		
Tuesday	10804		
Wednesday	11000		
Thursday	10931		
Friday	12899		
Saturday	13871		
Sunday	9409		
<b>Grand Total</b>	79493		



# Footfall Volumes Per Week Comparison – Marine Road Junction



### Footfall Volumes Per Week Comparison – Marine Road Junction

Day	1-Nov	8-Nov	+/-
Monday	10802	10579	-2%
Tuesday	11103	10804	-3%
Wednesday	11673	11000	-6%
Thursday	11301	10931	-3%
Friday	13162	12899	-2%
Saturday	13225	13871	5%
Sunday	9785	9409	-4%
<b>Grand Total</b>	81051	79493	-2%