

# 30 August 2021 – 5 September 2021

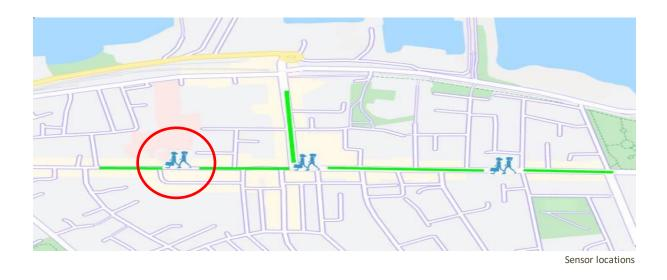
**Footfall Report** 

# **Georges Street Lower**

## **Dun Laoghaire**

#### Headlines

- The total number of pedestrian movements to Georges Street Lower area this week is **60,799**, down **12%** on previous week
- The busiest day in week commencing 30/08/2021 was Saturday with **11,797** visitors

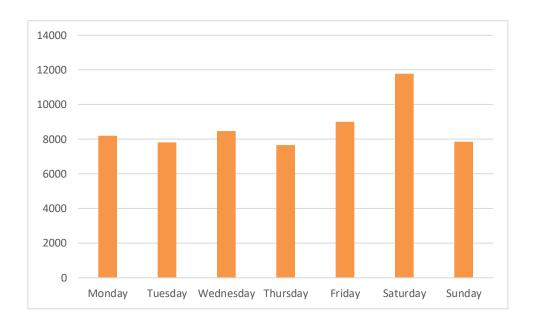


#### Weather

Location 08/30/	2021 0	08/31/2021	09/01/2021	09/02/2021	09/03/2021	09/04/2021	09/05/2021
Dun Laoghaire, Ireland	<b>15℃</b> 12℃	14℃ 13℃	<b>16℃</b> 12℃	<b>15℃</b> 9.7℃	<b>16℃</b> 10℃	<b>18°C</b> 12°C	<b>21℃</b> 14℃
Dun Laoghaire, Ireland	0% 19kph	◇ 0% 속 22kph	◇ 0% 속 20kph	◇ 0% 곽 23kph	⊘ 0% ⊰ 19kph	ⓒ 0% ⊰ 16kph	



### Pedestrian Volumes Per Day – Georges Street Lower

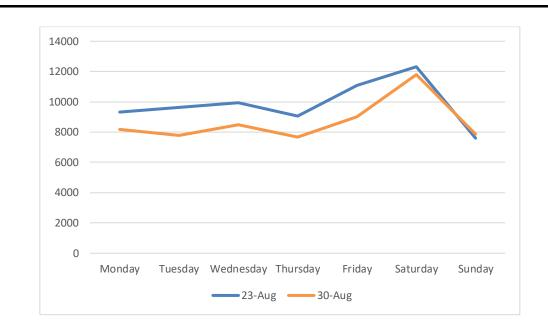


## Footfall Volumes Per Day – Georges Street Lower

Day	Pedestrians
Monday	8183
Tuesday	7800
Wednesday	8466
Thursday	7672
Friday	9007
Saturday	11797
Sunday	7874
Grand Total	60799



### Footfall Volumes Per Week Comparison – Georges Street Lower



Footfall Volumes Per Week Comparison – Georges Street Lower

Day	23-Aug	30-Aug	+/-
Monday	9328	8183	-12%
Tuesday	9615	7800	-19%
Wednesday	9939	8466	-15%
Thursday	9050	7672	-15%
Friday	11100	9007	-19%
Saturday	12317	11797	-4%
Sunday	7602	7874	4%
<b>Grand Total</b>	68951	60799	-12%