

GENDER PAY GAP REPORT 2022



Contents

- 1. Introduction
- 2. About us
 - Local Government in Ireland
 - Dún Laoghaire-Rathdown County Council

3. Gender Pay Gap Reporting

- Gender Pay Gap Reporting 2022
- Who is included?
- What do we mean by the Gender Pay Gap?
- Mean and Median Gender Pay Gaps
- Quartiles
- Bonus and benefit-in kind
- Factors that can have an impact on the Gender Pay Gap

4. Our figures

- All employees
- Part-time employees
- Temporary employees

5. Other payments

- Benefit-in kind
- Bonus payments
- 6. How we are supporting gender equality

Introduction

Dún Laoghaire-Rathdown County Council is at the forefront of delivering services to our 233k citizens. Our vision is to create a progressive and vibrant County that is attractive, inclusive, and accessible for everyone.

This is our first year to report on the gender pay gap and I welcome the opportunity to examine progress in this area analytically. The issue of gender pay difference is an important one, not only to the workplace but to wider society.

As Chief Executive, I am proud to say that Dún Laoghaire-Rathdown County Council is led by a gender balanced senior management team and we have over 1100 employees (56% male and 44% female) including administration, professional, technical, and general services staff teams.

Our employees are at the core of our organisation. We continue to strive to promote and sustain an inclusive organisational culture which provides equality of opportunity and where every employee feels valued. Dún Laoghaire-Rathdown County Council is a place where all employees have the same opportunities for recognition and career development and are treated fairly and equitably at work.

Many equality, diversity and inclusion initiatives and supports are already in place, and we will continue to work in this area as improvement is always possible. We continue to be committed to addressing workplace barriers to equality, supporting diversity, and creating an open and inclusive workplace community.

We will continue to work with our colleagues across the Local Authority sector to share best practice and continue to monitor these trends over time and look forward to next year's figures.

Frank Curran, Chief Executive, Dún Laoghaire-Rathdown County Council

About Us

Local Government in Ireland

There are 31 local authorities and 3 regional assemblies in Ireland. Local authorities are the closest and most accessible form of government to citizens. They have responsibility for the delivery of a wide range of services in their local area, with a focus on making cities, towns, villages and the countryside attractive places in which to live, work and invest.

Local authority services make a significant contribution to the physical, cultural, social and environmental development of communities and include housing, planning, infrastructure, environmental protection and the provision of amenities and recreation and community infrastructure.

Local authorities play a key role in promoting social inclusion and quality of life and supporting economic development and enterprise at a local level. Local authorities take the lead role in shaping the strategic vision of the county or city. They also work in partnership with other state, public and private bodies in the delivery of critical infrastructure and shared services.

Local authorities deliver hundreds of services and implement policy across a range of areas including:

- Arts and culture
- Climate action
- Community services
- Economic development
- Environment
- Housing
- Libraries
- Parks and open spaces
- Planning

- Roads and transport
- Tourism

Local authority employees come from a wide range of backgrounds with diverse skill sets, qualifications and experience. Roles in the sector include:

- Accountants
- Administrators
- Apprenticeships
- Archaeologists
- Architects
- Archivists
- Conservation officers
- Engineers
- Fire services
- General service and tradespeople
- Graduates
- Health and Safety
- Information technology
- Library services
- Planners
- Senior management roles
- Technicians

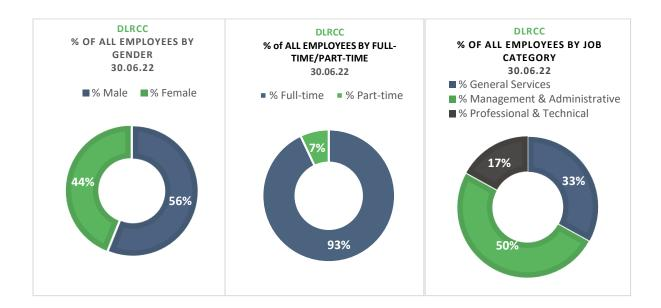
Working for Dún Laoghaire-Rathdown Council gives our employees the opportunity to gain experience at the heart of local government and to make a real difference for Dún Laoghaire-Rathdown. Everything we do in Dún Laoghaire-Rathdown County Council is geared towards making Dún Laoghaire-Rathdown a great place to live and work and our employees play a vital role in that ambition.

Dún Laoghaire-Rathdown County Council

Located between the mountains and the sea with superb transport links and a necklace of small villages on our doorstep, Dún Laoghaire-Rathdown County Council provides a wide range of services to citizens, businesses, and visitors to the County.

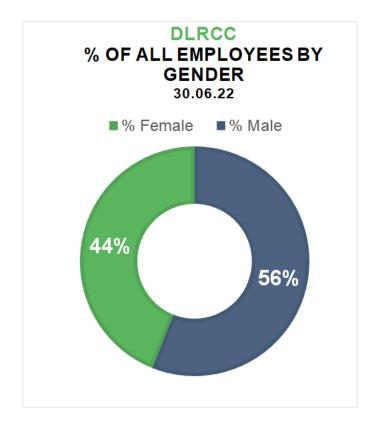
Dún Laoghaire-Rathdown County Council employs a workforce of approximately 1100 employees. As an organisation, Dún Laoghaire-Rathdown County Council seeks to enhance the county's attraction as a place in which to invest, work, and live, and takes the lead role in shaping the strategic vision of the county. We provide a diverse, multi-layered, and evolving range of services to both citizens and visitors to the County, which include the provision of housing, planning, development, environmental, roads and traffic, leisure and community services.

At Dún Laoghaire-Rathdown County Council our people are our strength, and our employees work in a dynamic and progressive environment which promotes training and development, digital excellence, work life balance and flexible working practises.



Gender Pay Gap Reporting

Gender Pay Gap Reporting 2022



The Gender Pay Gap Information Act, 2021 requires organisations with over 250 employees to report on their Gender Pay Gap. 2022 is the first year that organisations will have to report on their Gender Pay Gap.

Organisations are asked to select a 'snapshot' date in the month of June. The reporting period is the 12-month period immediately preceding and including the snapshot date, which for local authorities is 30 June 2022. Organisations have six months to prepare their calculations, before reporting six months later during December 2022. The information must be published on the employer's website or in some other way that is accessible to all its employees and to the public.

Who is included?

All persons employed by the employer on the snapshot date, including employees not rostered to work on that date and employees on leave. The mean and median figures must also be given separately for part-time and temporary employees.

What do we mean by the gender pay gap?

The Gender Pay Gap calculates the percentage difference between the average earnings of males and females irrespective of their role using the following measures:

Mean and Median Gender Pay Gap

The Gender Pay Gap is calculated, using the following measures:

MEAN GENDER PAY GAP		
This choice the O(difference het were the		
This shows the % difference between the		
average hourly rate of pay for males		
and		
average hourly rate of pay for females		
(average male hourly rate) – (average female hourly rate) x 100		
average male hourly rate		

MEDIAN GENDER PAY GAP

This shows the % difference between the

median hourly rate of pay for males and median hourly rate of pay for females

(median of male hourly rates) – (median of female hourly rates) x 100 median of male hourly rate

The mean is the average. It is calculated by getting the difference between the average hourly rate of pay for males and the average hourly rate of pay for females (male hourly rate minus female hourly rate), expressed as a percentage of the male hourly rate. If this figure is negative, the average hourly rate of females is higher than the average hourly rate of males on the snapshot date. If this figure is positive, the average hourly rate of females on the snapshot date average hourly rate of males on the snapshot date.

The **median** is the figure that falls in the middle of a range where the salary of all relevant employees is listed, from the lowest to the highest. This can provide a more accurate representation of the 'typical' differences in pay.

It is useful to look at both the mean and median figures, as each one can tell us something different about the underlying factors affecting the pay gap.

For example, a small number of higher paid employees can impact the mean figure and if this is the case, the median figure may be more representative of difference between what a male and a female is paid.

If there is a significant difference between an organisation's mean and median pay gap, this may indicate that the data is impacted either by the presence of low earners

(making the mean lower than the median) or by a group of higher earners (making the mean higher than the median).

It is also important to remember that this report uses data on a snapshot date in June. Gender pay gaps can fluctuate from month to month and across quartile pay bands, depending on changes to headcount. However, headline figures will give a good indication of the differences between average earning between males and females.

Quartile Pay Bands

Dividing employees into four more-or-less equal groups (or quartiles) with pay graded from lowest to highest helps us to examine pay across different levels of the organisation.

Organisations must report on the percentage of employees who fall within the lower, lower middle, upper middle and upper quartile hourly pay bands. In order to group employees into these Quartile Pay Bands, the organisation lists all employees from lowest to highest, based on their hourly rates. The employees are then divided into four equal groups or Quartiles based on this - lower, lower middle, upper middle and upper. The employer then shows the proportion of male and female employees in each quartile as a percentage e.g., percentage of male employees in the lower quartile and percentage of female employees in the lower quartile (and so on).

Bonus and benefit-in-kind

Figures must also be provided for bonus payments or benefit-in-kind payments if these apply. Bonus payments do not apply within the local government sector. Benefit in Kind may arise in certain circumstances, such as where some professional fees are paid by the employer.

Factors that can have an impact on the gender pay gap

As mentioned, this report does not look at equal pay. Every employee, regardless of gender is paid equally for work that is the same or similar or for work of equal value. However, differences between what employees are paid can be impacted by a number of complex factors including:

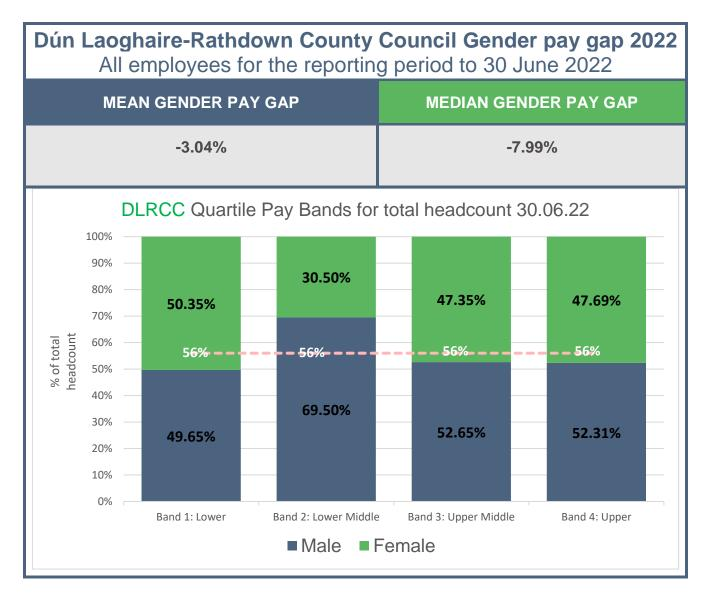
- Occupational segregation some job categories or occupations may have traditionally attracted more females than males or vice versa.
- Working patterns full-time and part-time work. It may be that more females than males seek part-time work or career breaks and although this does not impact on their hourly rate of pay, it may impact on choices around career progression.
- Length of service incremental pay increases may mean that new joiners are paid less than more experienced employees.
- Time of year temporary or seasonal workers may be recruited for different roles which may attract a different rate of pay.
- Gender breakdown of senior roles at higher salaries a small number of higher paid employees can affect the average figures.
- Gender breakdown of lower paid roles a large number of lower paid employees can affect the average figures.

If an organisation reports a **positive gender pay gap**, it does not mean that females are paid less than males for doing the same job, but it does show that, on average, males occupy higher paid roles than females.

If an organisation reports a **negative gender pay gap**, it does not mean that males are paid less than females for doing the same job, but it does indicate that, on average, females occupy higher paid roles than males. The larger the positive or negative pay gap is, the more marked the differences in hourly rates of pay will be and the more males or females proportionally working in either higher or lower paid roles within the organisation.

Our Figures

Mean and Median Gender Pay Gap and Pay Band Quartiles- all employees



Note: 56%/44% is the gender breakdown of all employees on 30 June 2022. This is shown in the dotted line above

The Mean Gender Pay Gap shows that on average, females in DLRCC are paid 3.04% more than males. The Median Gender Pay Gap shows that the median rate of pay for females is 7.99% higher than the median rate of pay for males.

Looking at the distribution of employees across the four Quartile Pay Bands helps to examine pay at different levels of the organisation.

These Quartile Pay Bands show the distribution of male and female employees by Pay Band across the organisation listed from lowest to highest, based on hourly rates and then divided into four equal Pay Bands or Quartiles – lower, lower middle, upper middle and upper. The proportion of male and female employees are then shown in each quartile.

In DLRCC 33% of our total staff are in the general services category, 50% are in the clerical & administrative and managerial categories and 17% are in the professional & technical category.

The split for quartile 1 above shows that there are almost equal numbers of male and female employees in the lowest paid quartile with 49.65% male and 50.35% female.

Further analysis of the job categories in this quartile confirms that 64 % of staff in this quartile are outdoor staff. 52% of the outdoor staff in this quartile are male and 48% are female. This category includes our school wardens. The balance of the quartile comprises 35% clerical & administrative staff and 1% professional & technical staff.

Quartile 2 contains a substantially higher percentage of males than females with 69.5% males and 30.5% females. This quartile comprises 50% outdoor staff, 48% clerical & administrative staff and 2% professional & technical staff. 98% of the outdoor staff are male and 40% of the clerical and administrative staff are male.

Quartiles 3 and 4 most closely represent the workforce demographics of DLRCC at 52.65% male and 47.35% female in quartile 3 and 52.31% male and 47.69% female in quartile 4.

Clerical & Admin staff represent 63% of quartile 3,16% are outdoor staff and 21% are professional & technical staff.

In quartile 4 49% are clerical and administrative staff, 47% are professional & technical staff, 3% are managerial staff and 1% are outdoor staff.

Gender analysis of each job category shows the following breakdown:

- Outdoor staff 75% male and 25% female
- Clerical & Administrative staff 40% male and 60% female
- Professional & Technical staff 65% male and 35% female
- Managerial staff 44% male and 56% female

The General Services category has the lowest average hourly rate of pay and the highest percentage of males per category at 75%. This reflects the fact that there are proportionately more males at lower paid grades.

Mean and Median Gender Pay Gap – part-time employees

Dún Laoghaire-Rathdown County Council Gender pay gap 2022 Part-time employees for the reporting period to 30 June 2022

MEAN GENDER PAY GAP	MEDIAN GENDER PAY GAP
-11.00%	-14.08%

Approximately 7% of all our employees on 30 June were working part-time. Of these, 17% were male and 83% were female.

Factors influencing the pattern of part-time employees across the organisation include a range of flexible work options for part-time work, which, while available to all employees, have a greater take-up in administrative and clerical job categories.

85% of part time employees on 30th June were clerical administration staff, 10% were outdoor staff and 5% were professional & technical staff.

92% of clerical administration employees were female and 8% were male. 29% of outdoor employees were female and 71% were male. Professional technical employees were split 50% equally between male and female.

68% of employees in quartile 1 were female and 32% were male. 83% of employees in quartile 2 were female and 17% were male. 89% of employees in quartile 3 were female and 11% were male. 95% of employees in quartile 4 were female and 5% were male.

A high percentage of female part time employees on 30th June, combined with a consistently rising percentage of female employees across the quartiles on that date has resulted in a mean gender pay gap showing that on average part time female employees were paid 11% more than part time male employees.

Mean and Median Gender Pay Gap – Temporary Employees

Dún Laoghaire-Rathdown County Council Gender pay gap 2022 Temporary employees for the reporting period to 30 June 2022

MEAN GENDER PAY GAP	MEDIAN GENDER PAY GAP
6.61%	21.99%

On 30 June 2022, 3% of our employees were employed on temporary contracts. Of these, the majority, 69%, are male and 31% are female. These contracts include temporary/seasonal employees such as lifeguards and general operatives, as well as graduates.

63% of staff in quartiles 1, 2 and 4 were male and 37% were female. 88% of staff in quartile 3 were male and 12% were female.

50% of temporary employees on 30th June were outdoor staff, 44% were clerical administration, 3% were professional & technical and 3% were management.

The proportionately higher number of temporary males than temporary females alongside the higher percentage of males in quartiles 3 and 4 where pay rates are higher has resulted in a mean gender pay gap on 30th June which shows that on average temporary male employees were paid 6.61% more than temporary female employees.

Other Payments

Benefit in kind

On 30 June 2022 2.22% of male employees received a Benefit in Kind payment and 3.83% of females received a Benefit in Kind payment. These payments relate to BIK on payments made for professional fees where they are necessary to the undertaking of a staff members role.

Bonus payment

Bonus payments do not feature as part of pay in the local government sector.

How We Are Supporting Gender Equality

In line with the Gender Pay Gap Information Act 2021, 2022 is the first year that Dún Laoghaire-Rathdown County Council has reported on the gender pay gap, but equality, diversity and inclusion continues to be part of the way we work.

Fair and transparent recruitment practices

- As an equal opportunities' employer, we work to promote a culture of equality and we strive to embrace genuine equality of opportunity through our recruitment and selection process which are open to all.
- We provide appropriate assistance and accommodation throughout our recruitment and selection process, including providing easily accessible interview facilities, agreeing an appropriately timed interview, and supplying or arranging appropriate equipment.
- All our Interview Board are gender balanced receive training, including unconscious bias training.
- We offer family friendly and flexible working options, and our job descriptions and job advertisements are gender neutral.
- We provide training and support, open to all employees to help them prepare for job applications and interviews.
- Employees are paid according to an incremental salary scale, and we offer strong career progression opportunities which are open to all employees.

Work life balance

 We offer a wide range of flexible working and leave options which are available to all employees, including carer's leave, career breaks, paid maternity and adoptive leave, paid paternity leave, parent's leave, parental leave, shorter working year schemes, work-sharing.

Blended working

• Blended working is now a part of our flexible working policies with flexible options to combine office and home/hub working.

• We provide access to the Cycle to Work Scheme and the Tax Saver Scheme, to reduce commuting costs.

Learning and development

 We are committed to providing ongoing learning and development opportunities so that all employees can develop to their full potential. All employees are actively encouraged to pursue education opportunities through the Education Assistance Scheme, with study and examination leave also available.

Health and Wellbeing

- The health and wellbeing of all employees is paramount, and a healthy worklife balance is important to us. We offer a comprehensive Employee Wellbeing programme including an Employee Assistance Programme, health screening, wellbeing webinars etc.
- We have developed an inclusive employee app to ensure that our employees can be communicated with regularly and to promote wellbeing initiatives

Dignity at Work

• We promote and support a culture of dignity, respect and equality. We have a Dignity at Work Policy and all employees and managers have received training and support in the implementation of the policy

Equality, Diversity and Inclusion

- We are continually developing as an employer of choice to attract, develop and promote an inclusive and diverse employee population.
- We continue to design and provide responsive services and customer care that meet the needs of an increasingly diverse customer base.
- An assessment has been conducted of equality and human rights across all Council functions and services and the Council has developed an Implementation Plan on equality and human rights
- Human rights and equality statement has been incorporated into the Council's corporate plans and strategic plans

Public Sector Duty

- We proactively embed the Public Sector Duty in our current management, policy development and service delivery processes.
- The Public Sector Duty is set out in Section 42 of the Irish Human Rights and Equality Commission Act, 2014. Section 42 requires a public body, in the performance of its functions, to have regard to the need to eliminate discrimination, promote equality of opportunity and treatment of its staff and the persons to whom it provides services and protect human rights of its members, staff and the persons to whom it provides services.
- Public bodies are required to set out in a manner that is accessible to the public in its strategic plan an assessment of the human rights and equality issues it believes to be relevant to its functions and purpose and the existing or proposed policies, plans and actions to address those issues. Furthermore, public bodies are required to report annually on developments and achievements in that regard in its annual report in a manner that is accessible to the public.
- We acknowledge the commonality of purpose stated in both the Public Sector Duty and Gender Pay Gap reporting requirements and the publication of this report serves to underline and support the three-step approach advocated by the IHREC i.e., Assess, Address and Report.

Women in leadership

• Our Senior Management Team comprises the following gender balance 44.44% Male and 55.56% Female.

Apprenticeships

 As part our inclusive approach to recruitment, Dún Laoghaire-Rathdown County Council offers a number of apprenticeship programmes and participates as part of the Department of Further and Higher Education, Innovation and Science's Action Plan for Apprenticeship 2021 – 2021 which aims to increase the number of apprenticeships within the Public Service. This includes new apprenticeship programmes linked to areas of work within local authorities, including IT and finance as well as more traditional apprenticeship areas.

Data collection and evidence-based policy development

 We welcome the opportunity to report on our gender pay gap and have worked collaboratively across the sector to provide a standard and consistent approach to reporting. We will work with the LGMA and our colleagues in other local authorities to share learnings and best practice.

